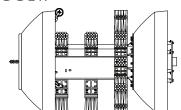
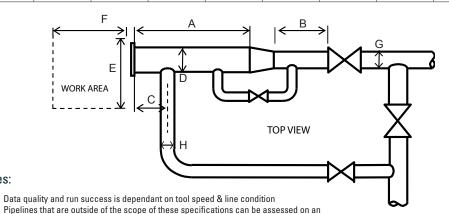


DdL™ DIGITEL DATA LOGGER



DATA SETS (# Sensors) OPERATIONAL 24 1875 psi (12928 kPa) Caliper Max. Pressure 3 Gyros Temp. Range 32 to 170 °F (0 to 77 °C) 3 Accelerometers Velocity \approx 0.1 to 10 mph (0.04 to 4.0 m/s) Required Differential 5 to 20 psi (34 to 138 kPa) Pressure IMU SPECIFICATIONS @ 3 to 8 mph (1.3 to 3.6 m/s) **DIMENSIONS** Length 74.43 in (1891 mm) Gyros Accelerometers Weight Latitude 1731.52 lb (785 kg) ± 1 m, 1σ Additional information Longitude **TOOL RANGE** ± 1 m, 1σ available upon request Elevation ± 1 m, 1σ * Run Time 163 hours

SUGGESTED MINIMUMTRAP DIMENSIONS in (mm)									
Traps	Α	В	С	D	E	F	G	Н	
Launcher	86 (2184)	37 (940)	18 (457)	50 (1270)	96 (2438)	146 (3708)	48 (1219)	12 (305)	
Receiver	86 (2184)	86 (2184)	18 (457)	50 (1270)	96 (2438)	146 (3708)	48 (1219)	12 (305)	



48 inch - Technical Specifications

DESIGN

Tool Attributes

Odometer Channels 2

Odometer Resolution 500 times a second sampling

Data Storage Flash Data Storage, expandable

Inertial Mapping GIS/GPS Mapping & Geospatial Reporting

PIPELINE GEOMETRY REQUIREMENTS	in (mm)
Minimum Local Bore	25% of pipe O.D.
Min. Bend Radius	1.5D
Min. Bend Separation	Capable of back to back bends
REPORTING	in (mm)
D 4 / O 1 ! 4 C ! !	

Dent Depth Sizing	\pm 0.5% of Pipe 0.D.
Dent Length Sizing	\pm 10% of Pipe 0.D.
Ovality Depth Sizing	\pm 0.5% of Pipe 0.D.

Bend Measurement

Angle Accuracy ± 2 degrees

Location Accuracy

Feature to Upstream Girth Weld \pm 1.00 (25)

Feature to Upstream Marker \pm 60.00 (1524)

Feature Orientation \pm 15 degrees


Axial Sampling

1.5 inches (depending on line condition, tool speed, and line length).

Notes:

individual basis; please contact Enduro.

Notes:





Tool design may vary from image above.
...

^{*} Increased run time available with additional battery packs